



## Open Rail Slide AML2420 Logger Top Plate AML2420H Highway Top Plate AML2420P Oil Patch Heavy Duty Top Plate



3" Travel Increments, From 24" to 144". Tapered Notches Eliminates Play. Air to Unlock Spring to Lock. Can be Configured with Air to Lock. Open Rail Design Allows Easy Service. Vertical Jaw Contact and Hinged Surfaces Eliminates Material Build-Up Allowing Movement in Adverse Conditions. UHMW Slide Plates for Easy Slide Under Load. Accepts Holland XA7800 series Pedestal, Vulcan L04,L11 and L27 Load Cells, S.I. Titan and Titan II Load Cells. (AML2420) shown




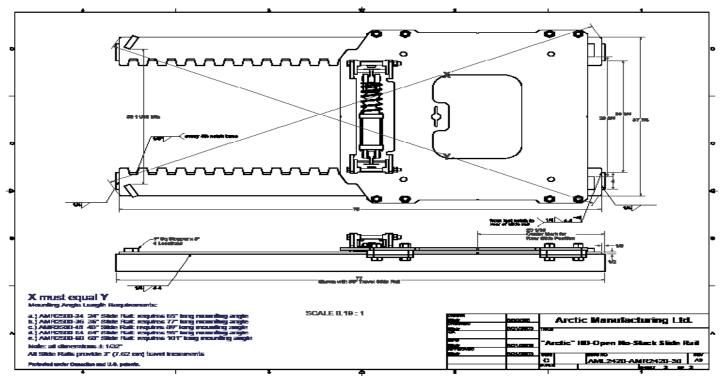
## AML2420H Highway Top Slider

3/8" QT-100 Hi-Tensile Top Plate, UHMW Sliders on Bottom Side. Accepts Holland XA7800 series Pedestals. Double Notch QT-100 Hi-Tensile Jaws. Air to Unlock, Spring to Lock. Can be Configured for Air-to-Lock and Air-to-UnLock.

## AML2420P Oil Patch Heavy

Duty Top Slider 1" 1" QT-100 Hi-Tensile Top Plate, Three Lock Lugs per Side. UHMW Sliders on Bottom Side. Accepts Holland XA7800 series Pedestals. Vulcan L11 AND I27 Load Cells as well as S.I. Titan and Titan II Load Cells. Double Notch QT-100 Hi-Tensile Jaws. Air to Unlock, Spring to Lock. Can be Configured for Air-to-Lock and Air-to-UnLock.





## AML2420 29/01/2005 Copyright Arctic Manufacturing Ltd., All Rights Reserved